# **Olympus Mini Quick Reference Guide**







**Important** 

This Quick Reference Guide is intended only as a reminder of the controls and

It is most important that before operating the vehicle all drivers:

- · have undertaken a recognised training course in the safe operation of the
- read, understand and observe all the instructions, warnings and cautions stated in the Olympus Mini Operator's Handbook.













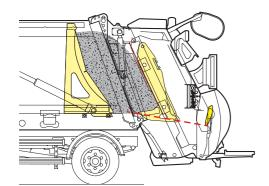




# **Loading Refuse**



Do not overfill the hopper when loading refuse.



For detailed information, see relevant page in the;





### **Energising the Control Panel**



### **Waste Container Lifting Device Operation**



### Caution:

Open the waste container lid before loading it onto the lifting device.





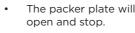


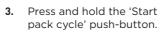


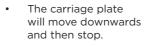
### **Open System**

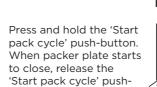
1. Check that the tailgate area is clear.

2. Press and release the 'Start pack cycle' push-button.









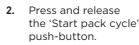




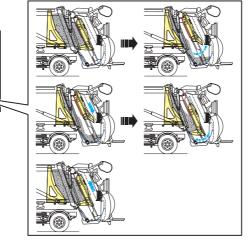
## **Closed System**

button.

1. Check that the tailgate area is clear.



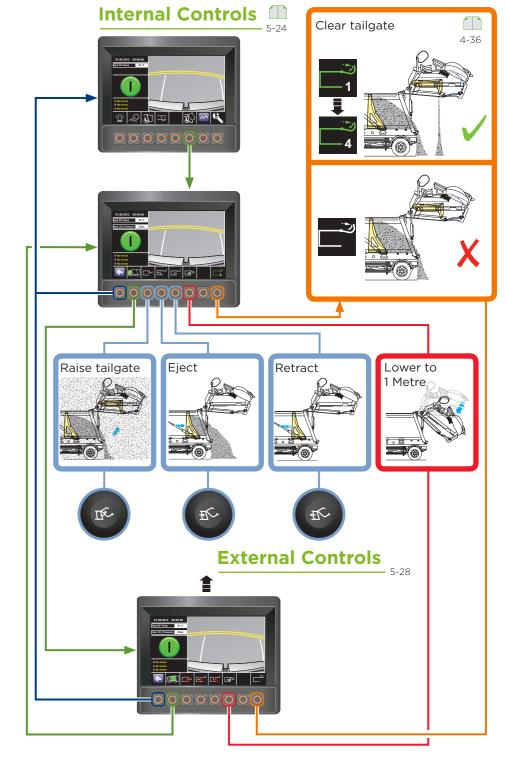
The compaction mechanism will carry out one or more complete cycles and stop.



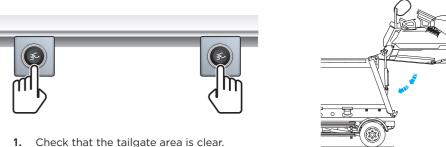
### **Discharging Refuse**



MAKE SURE THAT YOU KNOW THE HEIGHT OF YOUR VEHICLE WITH THE TAILGATE AND WASTE CONTAINER LIFTING DEVICE, IF FITTED, RAISED.



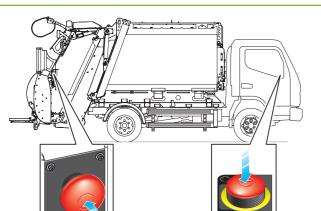
## **Lowering Tailgate**



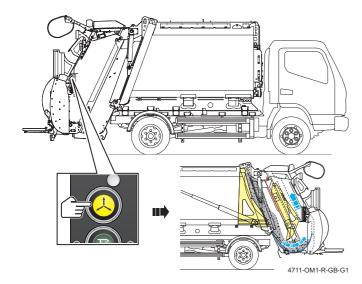
- 2. Press both push-buttons simultaneously.
- Ejection plate will move forwards before tailgate moves downwards.

In An Emergency

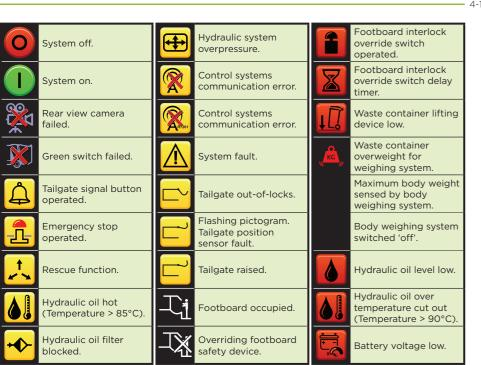
**Press Any Red Emergency Stop Push-Button To Stop Machine Operating** 



### **Press Yellow Push-Button To Rescue Compaction Mechanism**



### **Warning Pictograms**



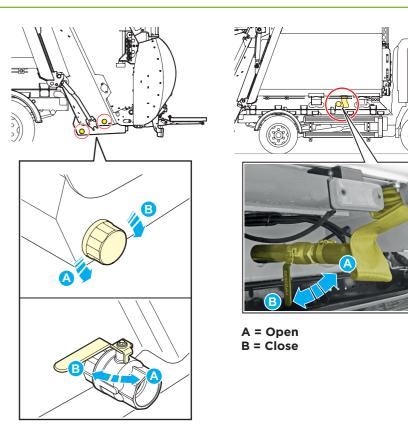
### **Warning Beacons**

Lights



**Maintenance** 

### **Drains**





WARNINGS: HIGH PRESSURE WATER JETS CAN SERIOUSLY DAMAGE ELECTRICAL

REMOVE REFUSE WHICH HAS ENTERED BODY IN FRONT OF EJECTION PLATE.

CLEAN UP ANY OIL SPILLAGE IMMEDIATELY.

**Brighten/Darken Screen** 



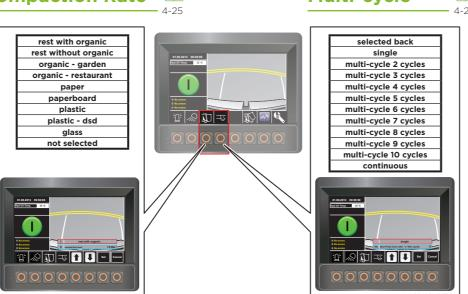
# **Compaction Rate**



## **Multi-cycle**



4-22



© 2015 Ros Roca S.A., AV. Cerrera, s.n., Tàrrrega, España Telephone: +(34) 973 50 81 00, www.rosroca.com All rights reserved. No part of this publication may be reproduced, stored in a retrieval system or transmitted OM1R-QR-GB01/June 2015 in any form without the prior permission of the Company.

### Oil Level

