TERBERG ROSROCA

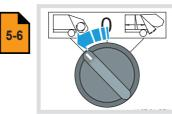


OLYMPUS AFT QUICK REFERENCE GUIDE

LOADING REFUSE

5-4

Caution: Do not overfill the hopper when loading refuse. 4-10 **AUTOMATIC LOADING CYCLE**

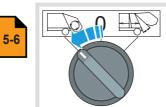


- 1. Check that the tailgate area is clear.
- 2. Press and release the 'Start pack cycle' push-button.



 The compaction mechanism will carry out one complete cycle and stop.

SHORT CYCLE



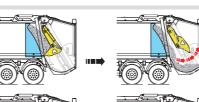
- 1. Check that the tailgate area is clear.
- 2. Press and release the 'Start pack cycle' push-button.

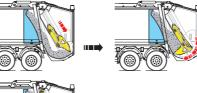


- carriage plate will move downwards.
- push-button.

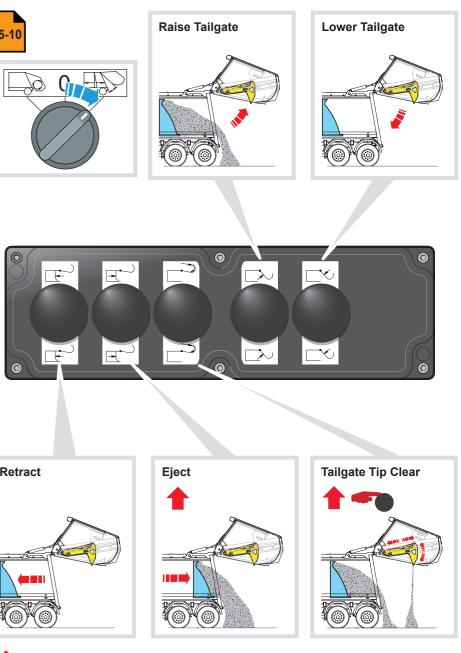


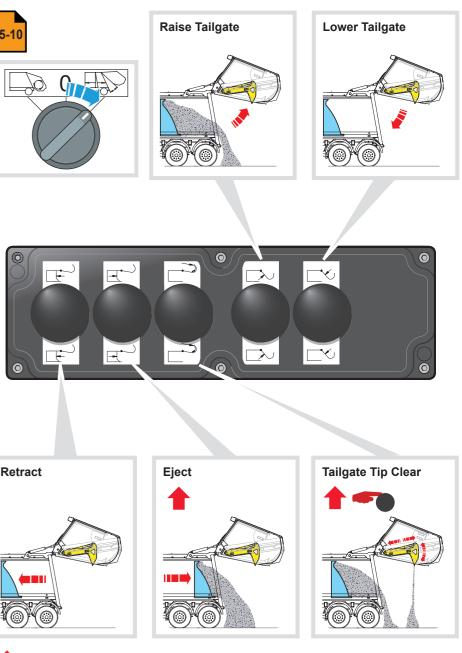
 The carriage plate will stop moving downwards, the packer plate will close and then the carriage plate will

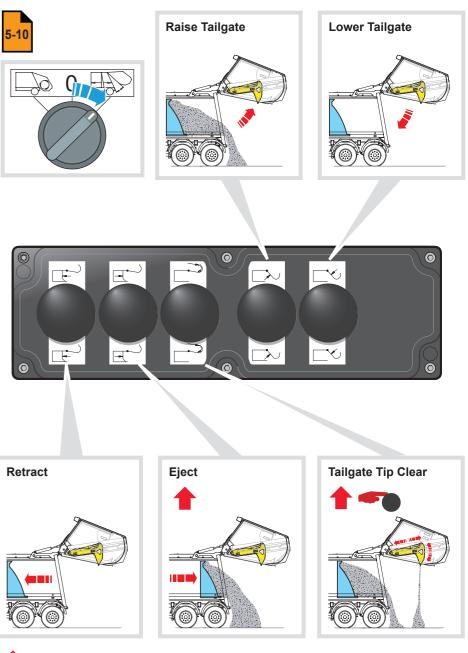










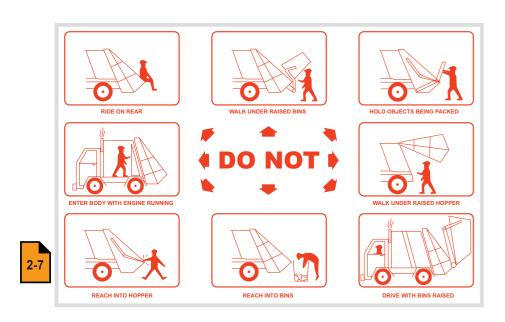


= Tailgate must be raised.

IMPORTANT

This Quick Reference Guide is intended only as a reminder of the controls and their operation. It is most important that before operating the refuse collection vehicle, all operatives:

- Have undertaken a recognised training course in the safe operation of the refuse collection vehicle.
- · Read, understand and observe all the instructions, warnings and cautions stated in the Olympus AST Manual.

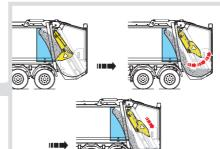


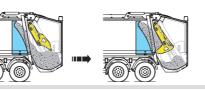
For detailed information, see relevant page in the:

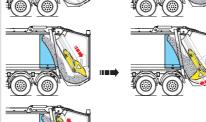
Olympus ART Operator's Handbook

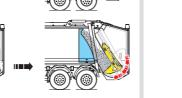


Service Manual





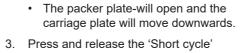














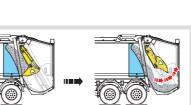
move upwards.















INTERMITTENT/CONTINUOUS CYCLE

I: Continuous cycle mode



O: Intermittent cycle mode



DISCHARGING REFUSE

WARNINGS:

MAKE SURE THAT YOU KNOW THE HEIGHT OF YOUR VEHICLE WITH THE TAILGATE AND LIFTING DEVICE, IF FITTED, RAISED.

MAKE SURE TAILGATE AREA IS CLEAR.

= Press and hold push-button.

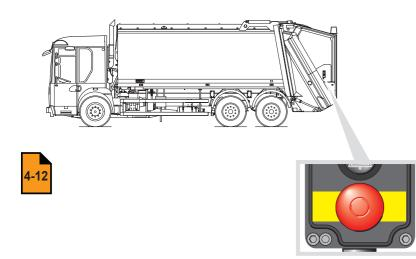
IN AN EMERGENCY

CLEANING

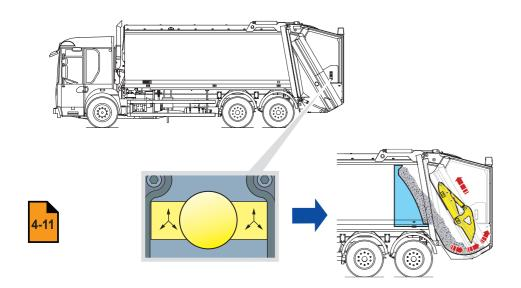
Drains

5-4

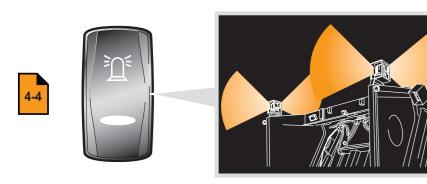
Press any red emergency stop push-button to stop machine operating.



Press yellow push-button to rescue compaction mechanism.




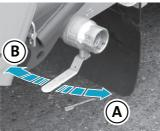
WARNING BEACONS



© 2020 ROS ROCA AV, Cerrera, s.n. Tàrrega España Telephone: +(34) 973 50 81 00 www.rosroca.com

All rights reserved. No part of this publication may be reproduced, stored in a retrieval system or transmitted in any form without the prior permission of the Company. OL1R-QR-GB01L-R1/September 2020





A = Open B = Close



WARNINGS: HIGH PRESSURE WATER JETS CAN SERIOUSLY DAMAGE ELECTRICAL EQUIPMENT.

B

REMOVE REFUSE WHICH HAS ENTERED BODY IN FRONT OF EJECTION PLATE.

CLEAN UP ANY OIL SPILLAGE IMMEDIATELY.

TAILGATE PROP



